
48 Foot Bins Looking South



Horizontal Unloads on 48 Foot Bins

2 North Bins have 8 inch unloads

2 South Bins have 10 inch unloads





All 48 Foot Bins have Power Sweeps


48 Foot bins have spreaders



## 30 foot (further) and 25 foot bins (closer)

Both have new floors and 8 inch unload augers with power sweeps Both have smaller fans. Best used for soybeans but can handle corn.





Floor and power sweep inside the 25 foot bin

Fans on small bins



## 40 X 100 Quonset Shed with overhead door

## Door is 14 feet tall and 24 feet wide



Quonset shed and 48 foot bins looking South The smaller bins are between the shed and large bins






All electric lines are buried underground



Parcel 1 Tile outlets at the south end (beginning point) of the drainage ditch



Well and water hydrant. Pressure tank inside shed.